48V Input – 52VDC – 4A Output



**GPBW52V04** 

## GPBW52V04 - 1/2 Brick Bolero HV Series

- Industry standard pinout and footprint
- Highest efficiency in the industry: 92% at 52V, 4A; 91% at 52V, 2A
- No heat sink required (baseplate standard)
- Very low common-mode noise for a commercial DC/DC converter
- Two-stage input filter
- Constant switching frequency, 330 kHz
- Remote sense
- Single board SMT construction
- Low profile, 0.43"
- Optional low profile heat sink or baseplate for improved thermal performance
- Header with M3 metal inserts for mechanical connection to PCB



## **Typical Characteristics**

- Output setpoint accuracy: ± 2%
- Load regulation: ± 0.25%
- Line regulation: ± 0.25%
- Regulation over line, load and temperature: ± 2%
- Low output ripple
- 50% output trim-down
- Supports IEEE 802.3af power over LAN
- 2250V isolation

## **Control Functions**

- Microprocessor controlled
- Primary-side enable, choice of logic

#### **Protection Features**

- Over temperature protection
- Over voltage protection
- Over current protection
- Over/Under input voltage protection



Certified to ISO 9001:2000

## **Ordering Information**

Standard Model Number	Input Voltage	Output Voltage	Max Current
GPBW52V04*	48V	52V	4A

\* Options:

R = Heat Sink-Ready

M = 0.145" Pins (± .01")

**G** = Case Ground Pin

## Bolero HV Heat Sink Part Numbers

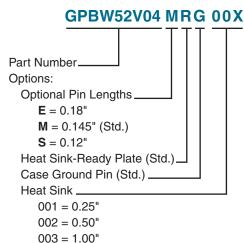
	0.0	Typical Therma	al Performance
Part Number	Height	Natural Convection Power Dissipation <sup>†</sup>	Forced Convection Thermal Resistance <sup>‡</sup>
001	0.25"	5W	5.8° C/W
002	0.50"	7W	3.2° C/W
003	1.00"	11W	2.0° C/W
004	0.13"	TBD	TBD

<sup>† @ 60°</sup> C rise heat sink to ambient

‡ @ 300'/min.

## **Example Part Number:**

(All options)



©2011 Bel Fuse Inc. Specifications subject to change without notice. 05.11

004 = 0.13"



48V Input - 52VDC - 4A Output

GPBW52V04

## **Input Specifications**

Parameter	Min	Typical	Max	Units
Operating Input Voltage	36	48	75	V <sub>DC</sub>
Input Current			7	А
Input Capacitance		5		μF
Input Hysteresis, Low Line		2		V <sub>DC</sub>

 $V_{IN} = 48V_{DC}$ ,  $T_A@25^{\circ}$  C, 300 LFM Airflow,  $V_{OUT} = 52V_{DC}$ ,  $I_{OUT} = Full$  load unless otherwise noted.  $C_{OUT} = 180\mu F$  Al-Elec. Available output power depends on ambient temperature and good thermal management. (See application graphs for limits.)

## **Output Specifications**

Parameter	Min	Typical	Max	Units
Setpoint	51.45	52.50	53.55	V <sub>DC</sub>
Voltage Ripple, 180μF Load Capacitance			30	mV <sub>RMS</sub>
Voltage Ripple, 180μF Load Capacitance			80	mV <sub>P-P</sub>
Current Range	0		4	Α
Current Limit Inception	4.2		5.0	Α
Short Circuit Current <sup>1</sup>			6	Α
Settling Time to ± 1% <sup>2</sup>			1	mS
Turn-on Time to 98% Vnom			40	mS
Output Overshoot at Turn-on			None	%V <sub>OUT</sub>
Trim Range, Lucent 1/2 Brick Trim	50		105	%V <sub>OUT</sub>
Over Voltage Protection, Latching	57		62	V <sub>DC</sub>

<sup>1.</sup> During short circuit, converter will shut down and attempt to restart once per second. The average current during this condition will be very low and the device can be safely left in this condition continuously.

2.50% load change only resulted in 1% output voltage step.

48V Input – 52VDC – 4A Output



GPBW52V04

## **Isolation Specifications**

Parameter	Min	Typical	Max	Units
Isolation Test Voltage, Input/Output (Basic)	2250			V <sub>DC</sub>
Isolation Resistance	10			ΜΩ

## **Features**

Parameter	Min	Typical	Max	Units
Over Temperature Protection, Thermal Sensor, Latching <sup>3</sup>			115	° C
Input, Output Ripple Frequency, Fixed		330		kHz

<sup>3.</sup> PCB less than 130° C.

## **General Specifications**

Operating Temperature, Baseplate	-40° C to + 100° C	
Storge Temperature	-55° C + 125° C	
Relative Humidity	10% to 95% RH, Non-condensing	
Vibration	2 to 9 Hz, 3mm disp., 9 to 200 Hz, 1g	
Material Flammability	UL V-0	
Weight	55 grams	
MTBF Bellcore TR-332	1.6 million hours	

## **Approvals and Standards**

UL and c-UL Recognized Component, TUV, UL1950, CSA 22.2 No. 950, IEC/EN 60950\*\* Pending.

#### **EMC Characteristics:**

Designed to meet emission and immunity requirements per EN55022, CISPR 22, Class B, and CISPR 24.

<sup>\*\*</sup> An external fuse shall be used to comply with the requirements.



48V Input - 52VDC - 4A Output

**GPBW52V04** 

#### **Application Notes**

## **CoolConverter**<sup>™</sup>

#### Bel Power's Proprietary CoolConverter™

- Patented single-stage power conversion architecture, control and magnetic design allow unprecedented power density and efficiency in an isolated power supply.
- An advanced microcontroller reduces parts count while adding features, performance and flexibility in the design.

#### **Protection and Control**

#### **Valid Input Voltage Range**

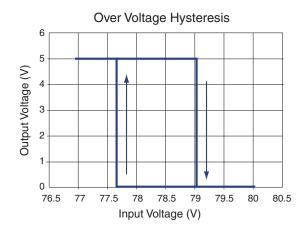
The converter measures the input voltage and will not allow operation outside of the input voltage specification. As shown by the graphs, hysteresis is added to both the high and low voltage to prevent the converter from turning on and off repeatedly when the voltage is held near either voltage extreme. At low line, this assures the maximum input current is not exceeded; at high line, this assures the semiconductor devices in the converter are not damaged by excessive voltage stress.

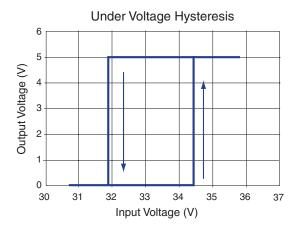
#### **ON/OFF Logic Option**

The ON/OFF control logic can be either Negative (standard) or Positive to enable the converter. For Negative logic, the ON/OFF pin is brought to below 1.0V with respect to the –INPUT pin to enable the converter. The pull-down must be able to sink 100 $\mu$ A. For Positive logic, the ON/OFF pin is brought to greater than 4.0V with respect to the –INPUT pin and be limited to less than 10V. To request the Positive logic version, add the suffix (P) to the standard part number. The ON/OFF pin has a built-in pull-up resistor of approximately  $100 k\Omega$  to +5V.

#### **Output Over Voltage Protection**

The output voltage is constantly monitored by the microprocessor with a redundant secondary-side measurement circuit that both shuts down the duty cycle and triggers the microprocessor to shut down. If the output voltage exceeds the over voltage specification, the microprocessor will latch the converter off. To turn the converter on required either cycling the ON/OFF pin or power to the converter. This advanced feature prevents the converter from damaging the load if there is a converter failure or application error. If non-latching is required, consult factory.





48V Input – 52VDC – 4A Output



**GPBW52V04** 

## **CoolConverter**<sup>™</sup>

## **Protection and Control**

#### **Thermal Shutdown**

The printed circuit board temperature is measured using a semiconductor sensor. If the maximum rated temperature is exceeded, the converter is latched off. To re-enable the converter requires cycling the ON/OFF pin or power to the converter. If non-latching shutdown is required, consult factory.

#### **Control Options**

As the behavior of the circuit is determined by firmware in the microcontroller, specific requirements, such as:

- · non-latching thermal protection
- · custom valid input voltage range
- controlled delay from initiating an ON/OFF signal for power sequencing

can be accomplished with no change to hardware. The standard behavior was chosen based on system design experience, but customers may have their own requirements. Please contact Bel Power for any special needs.

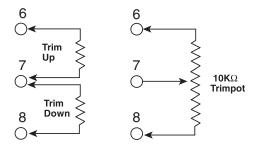
#### **Remote Sense**

The output voltage is regulated at the point where the sense pins connect to the power output pins. Total sense compensation should not exceed 0.4V or 2% of Vout, whichever is greater.

#### Safety

An external input fuse must always be used to meet these safety requirements.

#### **External Output Trimming**

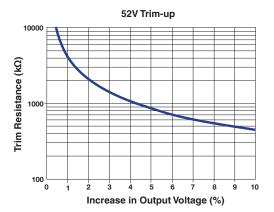


#### **Trim**

To trim the output voltage higher, connect the required trim resistor from the Trim pin to the +Sense pin. To trim the output voltage lower, connect the required trim resistor from the Trim pin to the -Sense pin. See diagram above.

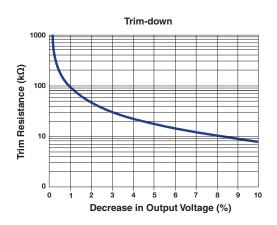
#### Trim-up

$$\mathsf{R}_{\mathsf{TRIM-UP}} \quad = \; \left\{ \; \frac{\; \mathsf{Vo} \; (100 + \Delta\%) \;}{\; 1.225 \Delta\% \;} \; - \; \frac{\; (100 + 2\Delta\%) \;}{\; \Delta\% \;} \; \right\} \; \mathsf{k} \Omega$$



#### Trim-down

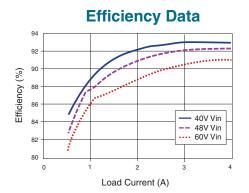
$$R_{TRIM\text{-DOWN}} = \left\{ \frac{100}{\Delta\%} - 2 \right\} \ k\Omega$$

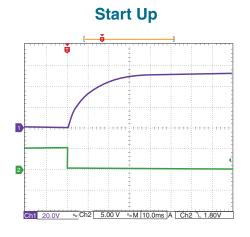




48V Input - 52VDC - 4A Output


**GPBW52V04** 



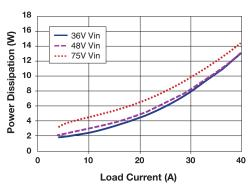


1. V<sub>OUT</sub> 20V/div 10mS/div 2. V<sub>OUT</sub> 5V/div 10mS/div

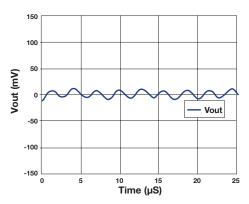
## **Line/Load Regulation**



## **Power Dissipation**




## **Voltage Ripple**



1. V<sub>OUT</sub> 50mV/div 2µS/div 10µF ext cap 2MHz BW

## **Transient Response**



# BOLERO HV DC/DC CONVERTERS 48V Input – 52VDC – 4A Output



GPBW52V04

Back Bias	Over Current Protection
N/A	N/A
Over Voltage Protection	Thermal Derating
N/A	N/A

48V Input – 52VDC – 4A Output



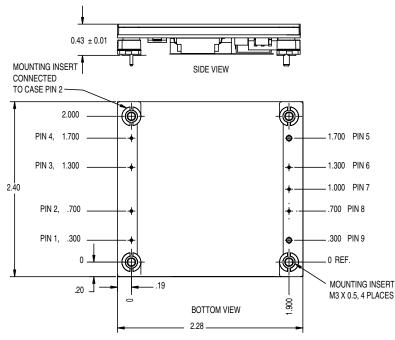
**GPBW52V04** 

#### Mechanical

**GPBW52V04** 



Pin	Function	Pin Dia. (In.)
1	– Input	0.040
2	Case Ground Pin	0.040
3	On/Off	0.040
4	+ Input	0.040
5	+ Output	0.080
6	+ Sense	0.040
7	Trim	0.040
8	– Sense	0.040
9	<ul><li>Output</li></ul>	0.080



#### Notes:

- 1. Mechanical tolerances x.xxx in. =  $\pm 0.005$  in. x.xx in =  $\pm 0.01$  in.
- 2. Pin material: Brass with tin/lead plating over nickel
- 3. Workmanship: Meets or exceeds IPC-A-610B Class II
- 4. Min. screw length for heat sink attachment = 4.5mm + heat sink flange + locking hardware

## **RoHS Compliance**

Complies with the European Directive 2002/95/EC, calling for the elimination of lead and other hazardous substances from electronic products. These parts are not however compatible with the higher temperatures associated with lead free solder processes and must be soldered using a reflow profile with a peak temperature of no more than 240°C.



©2011 Bel Fuse Inc. Specifications subject to change without notice. 05.11

#### **CORPORATE**

Bel Fuse Inc. 206 Van Vorst Street Jersey City, NJ 07302 Tel 201-432-0463 Fax 201-432-9542 www.belfuse.com

#### **ASIA**

Bel Fuse Ltd. 8F / 8 Luk Hop Street San Po Kong Kowloon, Hong Kong Tel 852-2328-5515 Fax 852-2352-3706 www.belfuse.com

#### **EUROPE**

Bel Fuse Europe Ltd.

Preston Technology Management Centre Marsh Lane, Suite G7, Preston Lancashire, PR1 8UD, U.K. Tel 44-1772-556601 Fax 44-1772-888366 www.belfuse.com